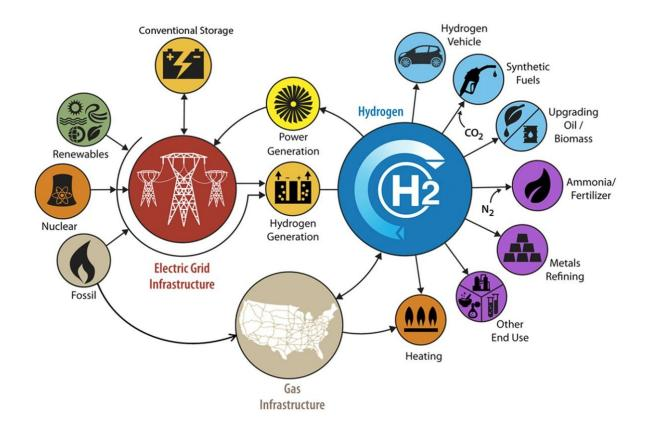
Renewable Hydrogen for the Pacific

Lecture 1: Intro to Hydrogen and Hydrogen Production Methods

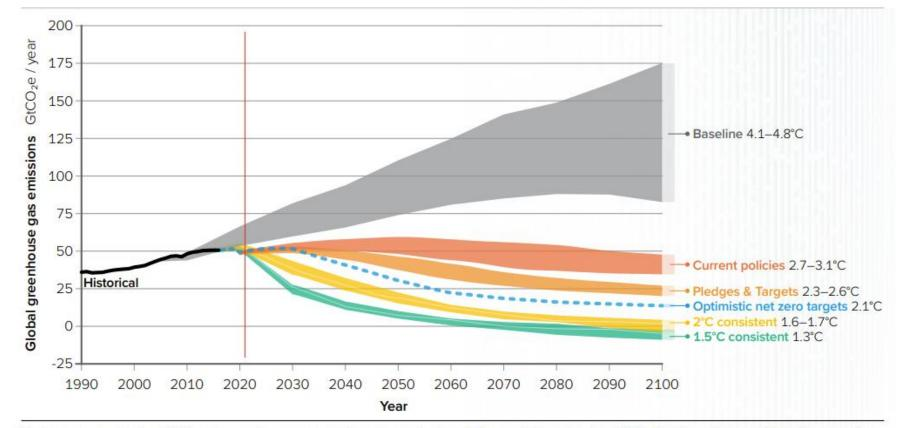


Agenda

- Hydrogen for Net Zero
- Concepts of renewable energy and Power-to-Hydrogen
- Hydrogen Production Pathways
 ✓ From fossil fuel: natural gas and coal
 - \checkmark Electrolysis of water
 - ✓ Biomass



Carbon Footprint and Current Targets for Reduction



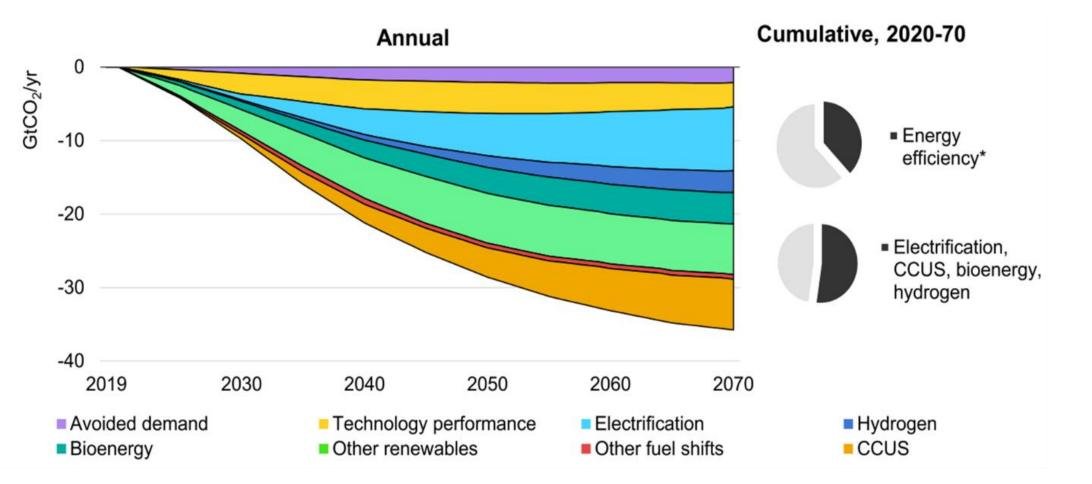
Projected warming by 2100 under various scenarios from top to bottom (Climate Action Tracker 2020; Revill and Harris 2017): 'Baseline' models assume no action on reducing GHG emissions while 'current polices' are based on current commitments and policies made by the international community. 'Optimistic polices' include additional pledges that governments have made as of December 2019. 'Pledges and Targets' are conditional and have not yet been implemented. Pathways for '1.5°C' and '2°C' are scenarios based on models run for IPCC Special Report on 1.5°C (IPCC 2018). Temperatures of each scenario are shown as a range arising from different climate models.

There is a plan... lots of them





Pathways towards Net-Zero




Electrification, bioenergy and hydrogen (and derivative) will play a key role in attaining Net-Zero (source IEA)



Hydrogen and Climate Change

- Hydrogen can therefore tackle climate change if:
 - It is used in place of fossil fuels as an energy source (for example, as an energy carrier of renewable electricity)
 - It is produced through methods that do not release CO_2
- Using hydrogen produced from fossil fuels does not assist in mitigating CO₂ emissions
- However, only 4% of hydrogen is produced using renewable energy
- 96% of hydrogen is produced using fossil fuels
- How do we know that it is produced cleanly?





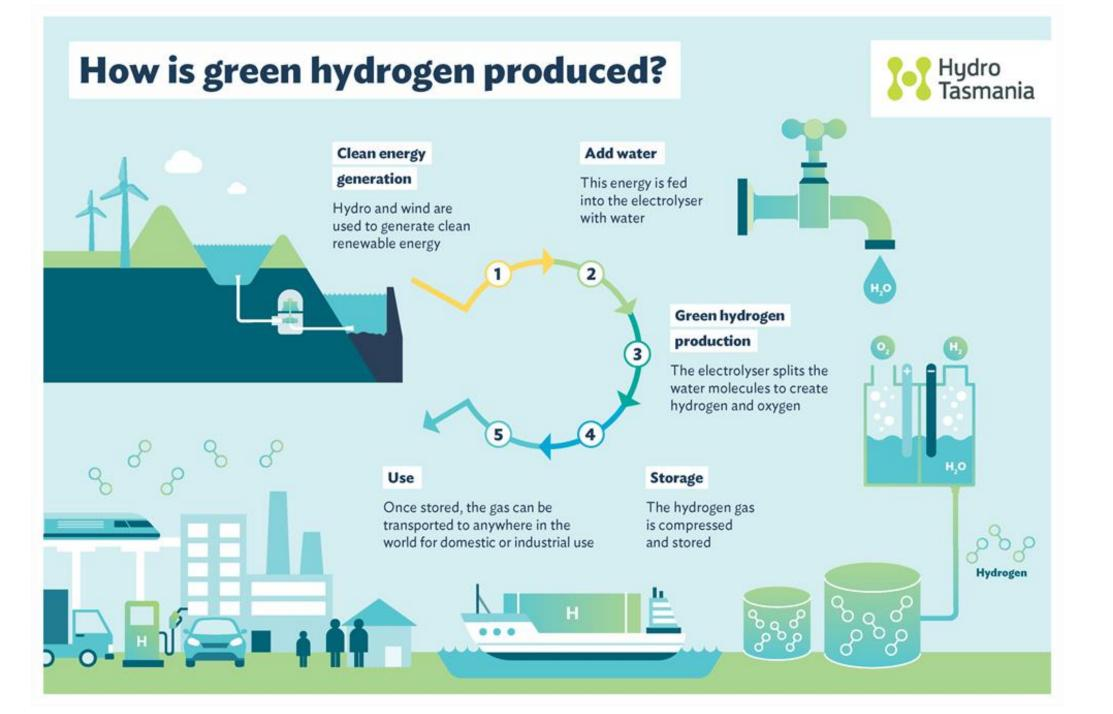
Hydrogen Production Classification

- Hydrogen is classified based on its method of production:
 - Green H₂ is generated through electrolysis powered by renewable electricity
 - Blue H₂ is generated via fossil fuels but with CO₂ emissions captured
 - Grey H₂ is generated via fossil fuels with no emissions captured
 - Black H₂ is made using coal
 - Brown H₂ is made using brown coal (or lignite)
 - Turquoise H₂ and solid carbon is generated by methane pyrolysis
- Other methods also exist

HYDROGEN PRODUCTION METHODS				
GREEN	PURPLE	BLUE	GREY	BLACK
Generally considered as hydrogen produced from the electrolysis of water using renewables as the power source	Hydrogen produced from the electrolysis of water using nuclear as the power source	Produced by the reforming of natural gas into carbon dioxide (CO ₂) and hydrogen, in combination with carbon capture and storage (CCS)	Produced from fossil fuels, using thermal processes like steam-methane reformation and partial oxidation. Emissions of greenhouse gases occur	Extracted from a synthetic gas produced from coal

Note: Hydrogen produced using nuclear power has not been given an established color designation. Source: Esperis






UNSW

Renewable Energy

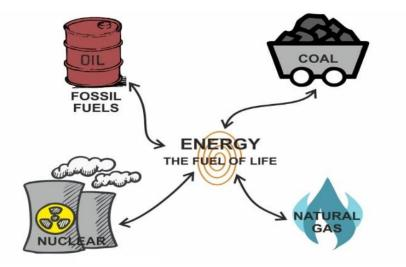
- Renewable energy → produced using natural resources that are constantly replaced and never runs out (in theory)
- This definition is extended to energy sources, that for practical purposes, are virtually limitless within human existence
 - Solar Energy (limited to the death of the sun)
 - Wind Energy (requires heating of the Earth by the sun)
 - Biomass (stored chemical energy from the sun)
 - Tidal Energy (limited to the interaction between the Earth and Moon)
 - Geothermal Energy (limited to Earth's core temperature)





Non-Renewable Energy


- Non-renewable energy \rightarrow a source of energy that cannot replenish itself
 - Fossil fuels (oil, coal, natural gas) are formed from dead plants and animals over millions of years by pressure and heat. Their original energy comes from the sun via photosynthesis
 - They are non-renewable as we are using them far faster than they can regenerate
 - Nuclear energy comes from radioactive elements (such as Uranium), which is extracted from mined ore and then refined into fuel





What is Sustainability?

- To be truly sustainable is to sustain meeting human needs for the indefinite future
- Herman Daly's rules for sustainability:
 - Renewable resources must be used no faster than the rate at which they regenerate
 - Non-renewable resources must be used no faster than renewable substitutes for them can be put into place
 - Pollution and wastes must be emitted no faster than natural systems can absorb them, recycle them, or render them harmless



Herman Daly, dubbed as the 'father of environmental economics'



Relation to Hydrogen

- Humans are dependent on non-renewable energy sources
- Not only does burning these fuels release CO₂, but they exist in a finite supply
- We must transition to renewable energy sources before we have exhausted non-renewable sources
- Hydrogen produced through renewable methods can assist in this

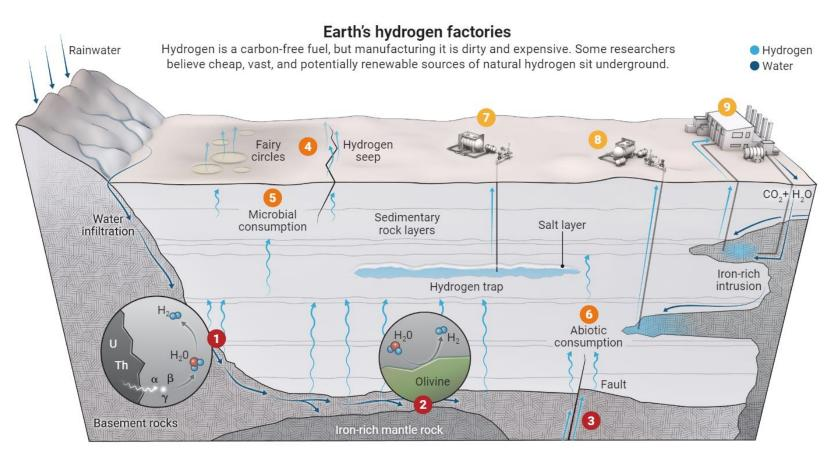





Current Methods of Generating Hydrogen



Can you mine Hydrogen?





Hydrogen seepages might explain mysterious depressions often called fairy circles. Some are more than 1 kilometer wide in this lider image of exactly block Carolina, we want a second

Some reports of pure hydrogen gas escaping from oil and gas reserves, reported in former USSR and now in US.



Non-Renewable Hydrogen

- Brown, black, grey, blue, turquoise, and pink hydrogen is produced through non-renewable methods
- Examples of production methods include:
 - Natural gas reforming
 - Oil/naphtha reforming
 - Coal gasification





Steam-Methane Reforming (SMR)

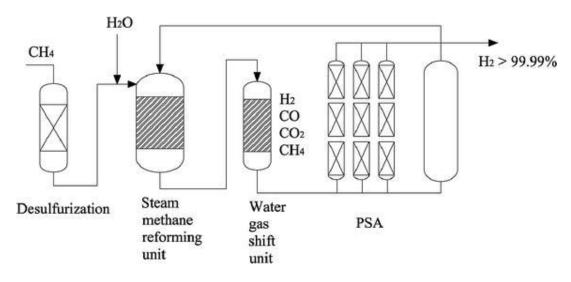
- Natural gas contains methane (CH₄), which can be used to create hydrogen
- Currently the major industrial process for hydrogen production
- Methane reacts with steam to produce hydrogen, carbon monoxide, and small amounts of carbon dioxide:

 $CH_4 + H_2O \rightarrow CO + 3H_2$

• The H₂:CO ratio can be increased through the watergas shift reaction:

 $\rm CO + H_2O \rightarrow \rm CO_2 + H_2$

 Pressure-swing adsorption removes CO₂ and other impurities, yielding high-purity hydrogen




If coupled with carbon capture and storage technologies, SMR hydrogen can be considered as blue hydrogen



Steam-Methane Reforming Conditions

- High temperatures (700-1000°C) are required
- Pressures of 3–25 bar are required
 - Note: 1 bar is approximately equal to atmospheric pressure
- A nickel-based catalyst is used. Catalysts are often shaped like spoked wheels, gear wheels, or rings with holes
- The hydrogen produced is classified as blue hydrogen or grey hydrogen depending on whether the CO₂ is captured or not





Partial Oxidation (POX)

- Any hydrocarbon feedstock (e.g. natural gas, residual oils, naphtha) is reacted with a limited amount of oxygen (typically from air) that is not enough to completely oxidize the hydrocarbons to carbon dioxide and water
- For example, the partial oxidation of methane can generate syngas:

 $CH_4 + \frac{1}{2}O_2 \rightarrow CO + 2H_2$

• In the water-gas shift reaction, the carbon monoxide reacts with water to form carbon dioxide and more hydrogen:

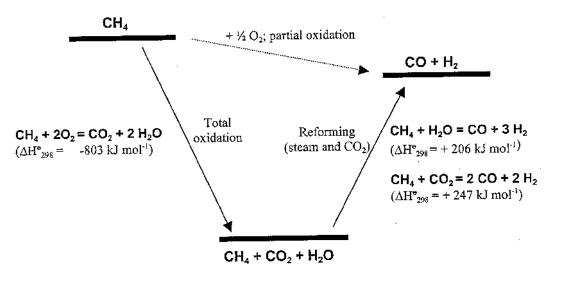
 $\rm CO + H_2O \rightarrow \rm CO_2 + H_2$





Partial Oxidation Conditions

- Partial oxidation is exothermic (it gives off heat)
- Ru or Ni based catalysts can be used to reduce the operating temperature from ~1400°C to ~850°C
- Pressures of 30-80 bar are required
- The reaction is much faster than steam reforming and requires a smaller reactor vessel
- Partial oxidation initially produces less hydrogen per unit of the input fuel than is obtained by steam reforming







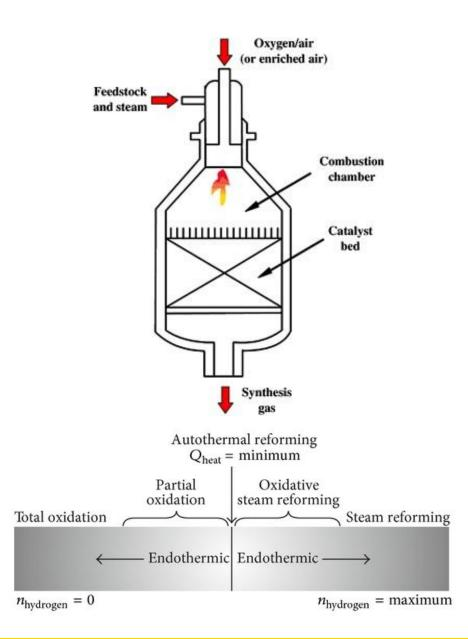
Autothermal Reforming (ATR)

- ATR is a combination of POX and SMR (i.e. reaction with both oxygen and steam)
- In principle, the heat required for the endothermic SMR reaction is provided by the exothermic POX reaction
- ATR is popular for smaller scale hydrogen generation, providing higher H₂ production than POX and faster start-up and response times than SMR
- For example, methane is reacted with both oxygen and steam in a single chamber:

 $CH_4 + \frac{1}{2}H_2O + \frac{1}{4}O_2 \rightarrow CO + 5H_2$

• The water-gas shift reaction can then be used to produce more hydrogen:

 $\rm CO + H_2O \rightarrow \rm CO_2 + H_2$





Autothermal Reforming Conditions

- Temperatures of 900-1150°C are used
- Reformer pressures of between 1-80 bar can be used
- The oxygen may be provided in pure form (O₂), or as air (20% O₂)
- The choice of catalyst depends on the fuel type. For example:
 - Lighter hydrocarbons can use copper-based catalysts
 - Longer chain molecules may use Pt, Rh and Ru based catalysts





Coal and Biomass Gasification

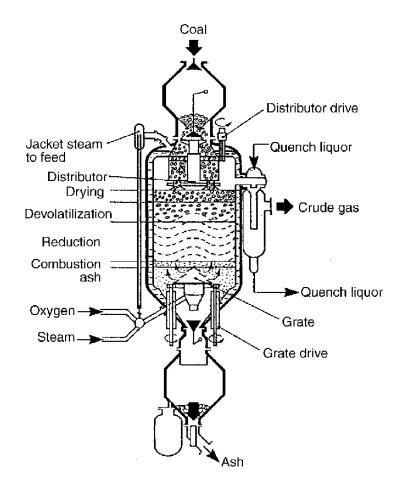
- Coal or biomass gasification works by reaction with oxygen and steam under high pressures and temperatures to form synthesis gas, a mixture consisting of carbon monoxide and hydrogen
- For example, gasification of coal:

 $\rm 3C + O_2 + H_2O \rightarrow H_2 + 3CO$

• The produced "coal gas" can then be reacted with water vapour through the water-gas shift reaction:

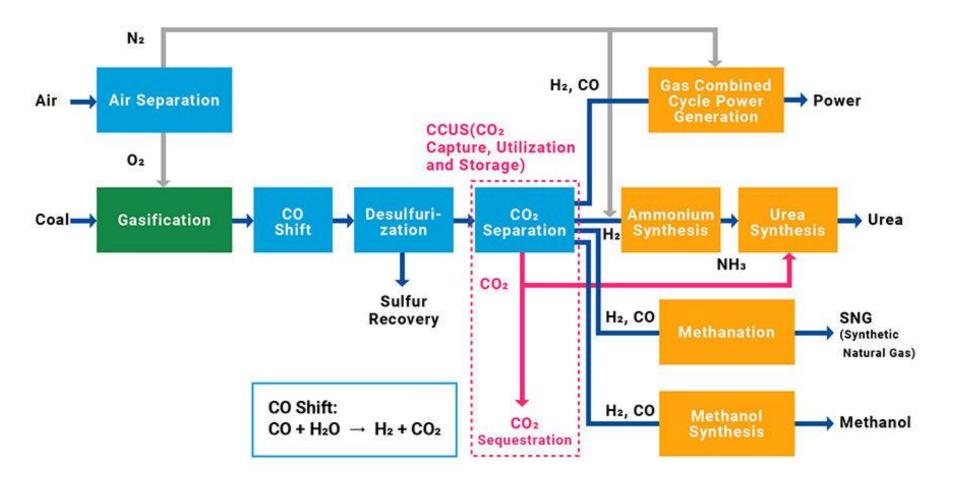
 $\rm CO + H_2O \rightarrow \rm CO_2 + H_2$

• In the case that "low grade" coals such as brown coals (containing water) are used, no steam is required during reaction





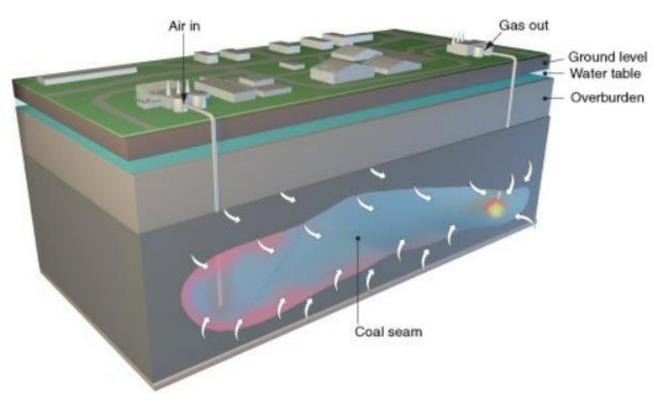
Coal Gasification





Underground Coal Gasification

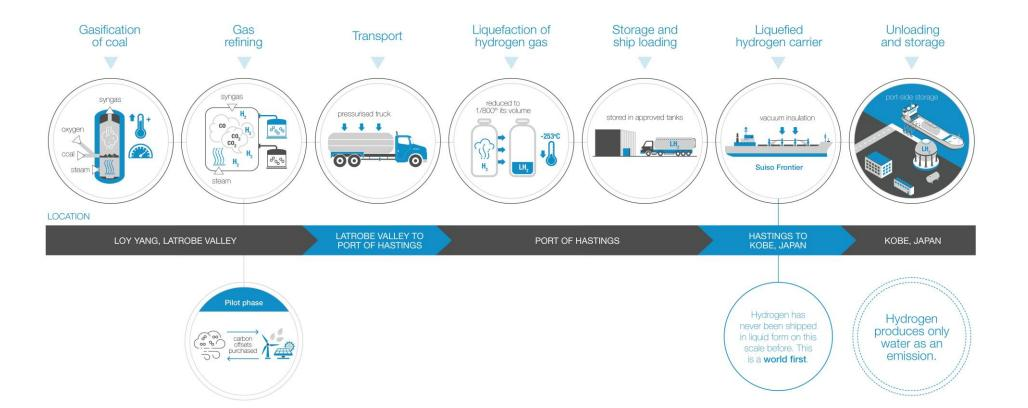
- In underground coal gasification, the underground coal seam itself becomes the reactor, so that the gasification takes place underground instead of in a manufactured gasification vessel at the surface
- Injection wells are drilled into an unmined coal seam, and either air or oxygen is injected into the seam along with water
- The coal face is ignited (1200°C), and the high temperatures and limited oxygen causes nearby coal to partially oxidize into hydrogen, carbon monoxide, and carbon dioxide
- These products flow to the surface through one or more production wells





Blue Hydrogen From Coal

Pilot Project Supply Chain







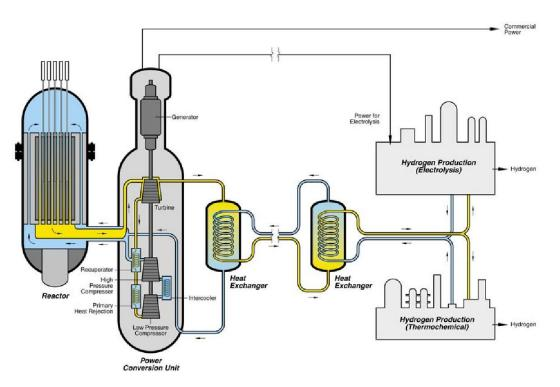




Nuclear Hydrogen Production?

- Whilst nuclear energy is usually considered nonrenewable, it does not emit carbon dioxide
- However, extraction and enrichment of ores such as Uranium require an energy input
- Nuclear energy may assist in hydrogen production in several ways:
 - Low-temperature steam electrolysis, using heat and electricity from nuclear reactors
 - High-temperature steam electrolysis, using heat and electricity from nuclear reactors
 - High-temperature thermochemical production using nuclear heat
 - Use of nuclear heat to assist steam reforming of natural gas, lowering fossil fuel energy requirements





Pink/Purple Hydrogen



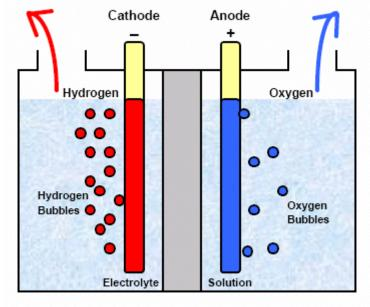
Renewable Hydrogen Production



Renewable Hydrogen

Concept: Artificial Photosynthesis

- Green hydrogen is produced through renewable methods
- Electrolysis of water can be powered by a source of renewable energy to separate water into hydrogen and oxygen
- Note that breaking water into H_2 and O_2 requires energy. When we combust H_2 with O_2 the reaction releases energy and forms water
- The main electrolyser types are:
 - Alkaline
 - Polymer electrolyte membrane (PEM)
 - Solid-oxide electrolyser cell (SOEC)

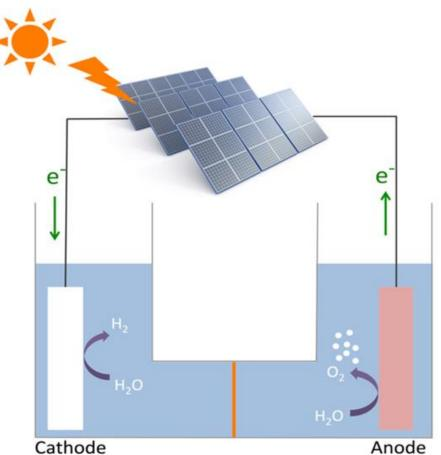



Standard Electrolysis



Electrolysis

- Electrolysis is a technique that uses electricity to ٠ drive an otherwise non-spontaneous chemical reaction (i.e. it will not occur without an external input)
- It is undertaken in a cell known as an electrolyser
- An electrolyser cell consists of an anode (positively charged) and cathode (negatively charged) chamber separated by a membrane and immersed in an electrolyte solution





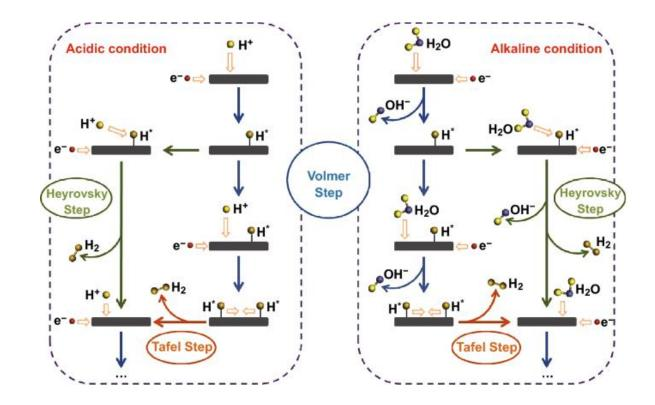


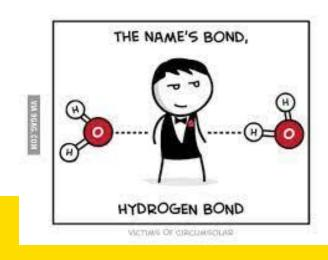
Fundamentals

- Hydrogen is produced at the cathode via the <u>hydrogen evolution reaction (HER)</u>
- Oxygen is produced at the anode via the oxygen evolution reaction (OER)
- The theoretical potential at which this reaction should occur is 1.23 V

 $2H_2O \rightarrow O_2 + 2H_2$ $E^\circ = -1.23 V$

- Due to the sluggish reaction kinetics of the HER and OER, the input potential for practical applications within electrolysers exceeds 1.23 V
- Significant research is focused on developing catalysts that can reduce this "overpotential"

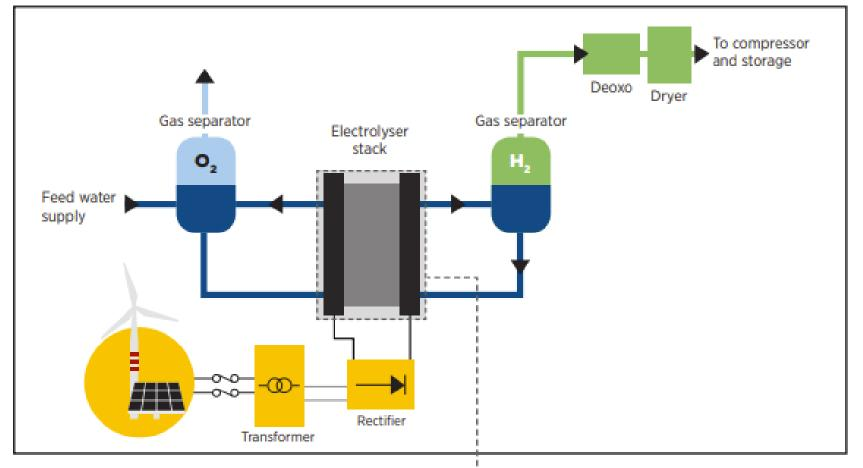






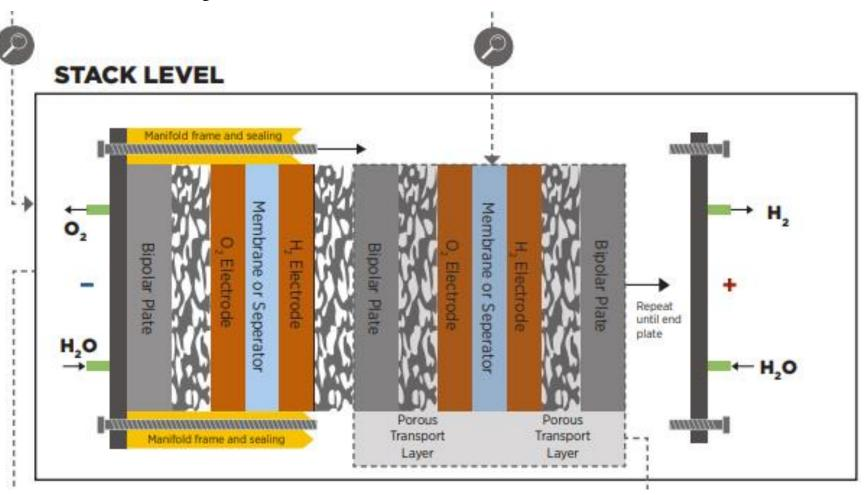
Electrolyser Overview

SYSTEM LEVEL



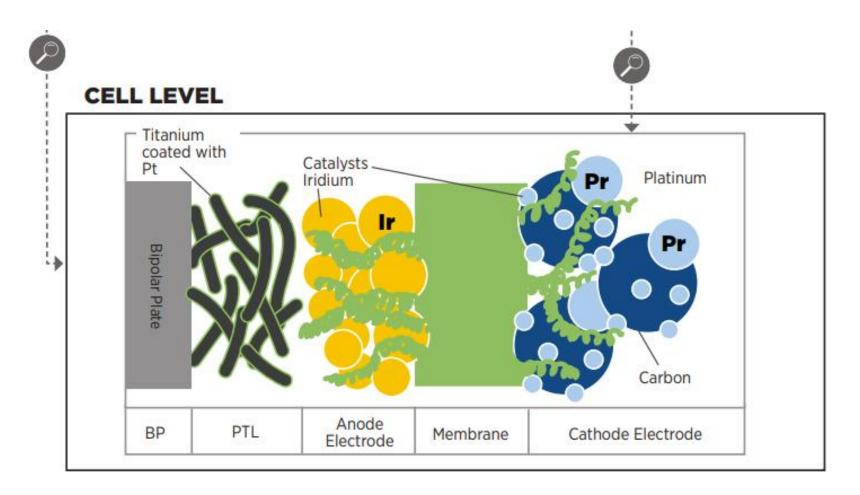
UNSW

Electrolyser Overview

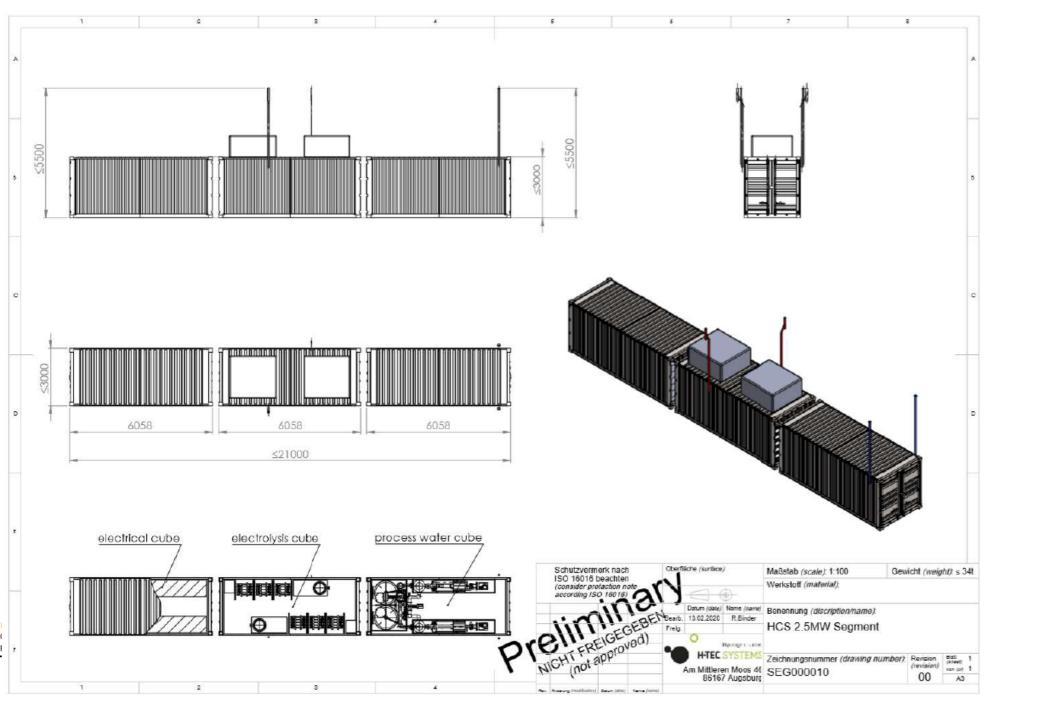


UNSW

Electrolyser Overview

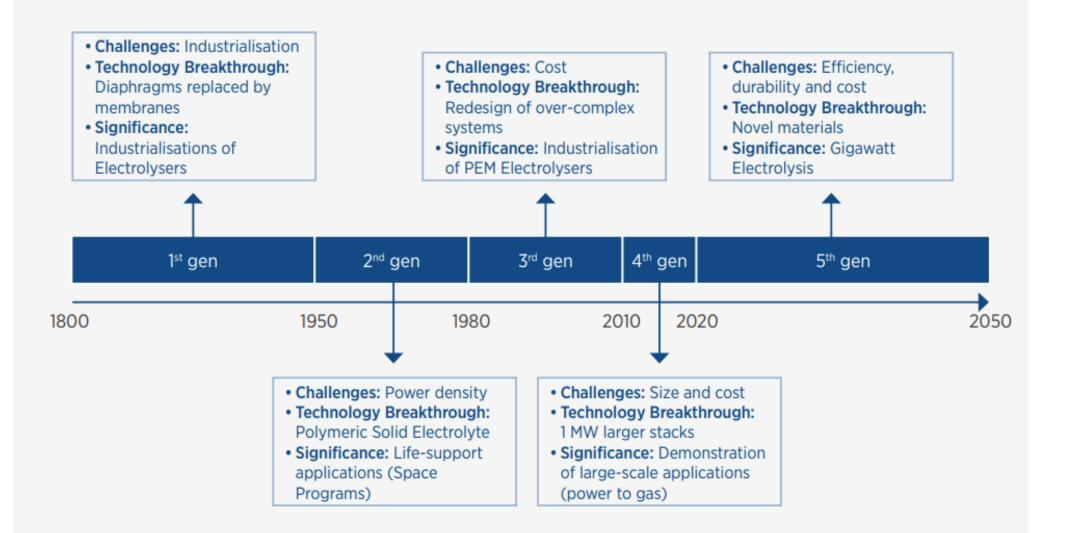


UNSW



UNSW

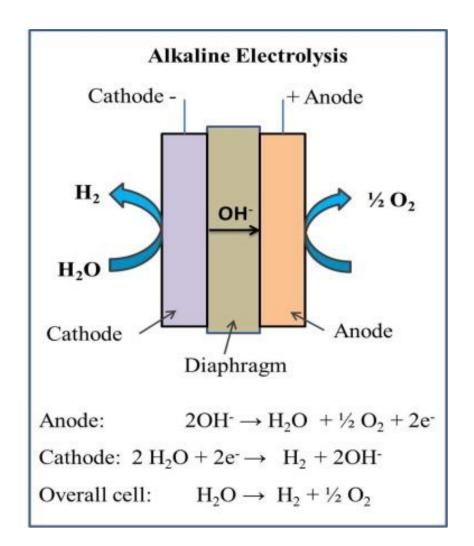
Figure 5. Challenges and technological breakthroughs for each of the generation of electrolysers.



Based on IRENA analysis.

Alkaline Electrolysers

- Alkaline water electrolysis is a well-established technology
- An alkaline solution of aqueous KOH or NaOH is used
- Hydrogen and hydroxide ions (OH⁻) are produced at the cathode
- Driven by the applied voltage, hydroxide ions are transferred through a diaphragm or membrane
- Oxidation then occurs at the cathode, forming oxygen and water





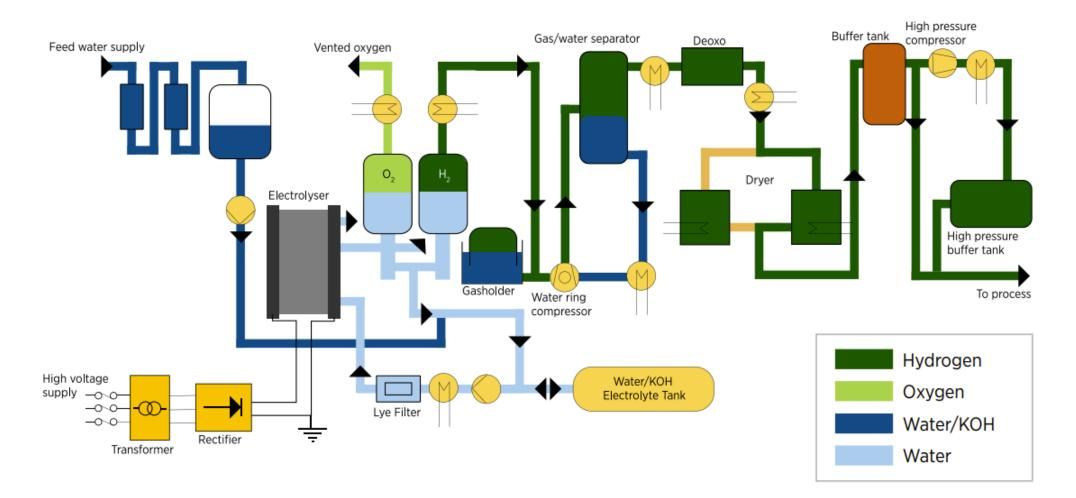
Alkaline Electrolyser Operation

- Typical operating temperatures are 60-90°C
- Typical operating pressures are 10-30 bar
- The electrolyte consists of ~30 wt.% KOH
- A typical cathode consists of Ni or Ni,Mo alloys
- A typical anode consists of Ni or Ni,Co alloys
- The cell efficiency is approximately 60-80%
- Cells may be connected in parallel or series to form an "electrolyser stack"





Alkaline Electrolyser System



Note: This configuration is for a generic system and might not be representative of all existing manufacturers.



38

Alkaline Electrolyser Advantages and Disadvantages

Advantages

- Commercially mature technology
- Low-cost and abundant metals used for cathode and anode catalysts
- Long term stability (stack lifetimes of up to 90,000 hours)
- Low capital expenditure compared to alternatives

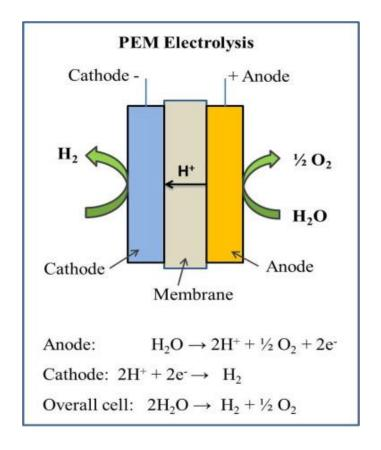
Disadvantages

- Gas crossover can reduce product purity
- Corrosive alkaline electrolytes
- Lower current densities, lower operational pressures and higher footprint compared to alternatives



Polymer Electrolyte Membrane Electrolysers

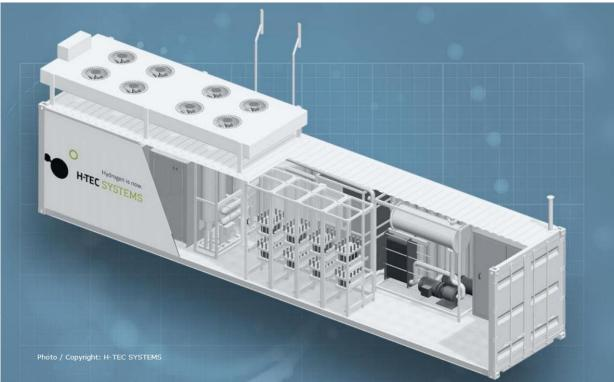
- Also known as proton exchange membrane electrolysers
- PEM electrolysers are also a well-established technology
- A proton exchange membrane separates the two half-cells, with electrodes directly mounted on the membrane to form the membrane electrode assembly (MEA)
- At the anode, water is reduced, with the proton permeating through the proton exchange membrane
- At the cathode, the proton gains an electron to form hydrogen





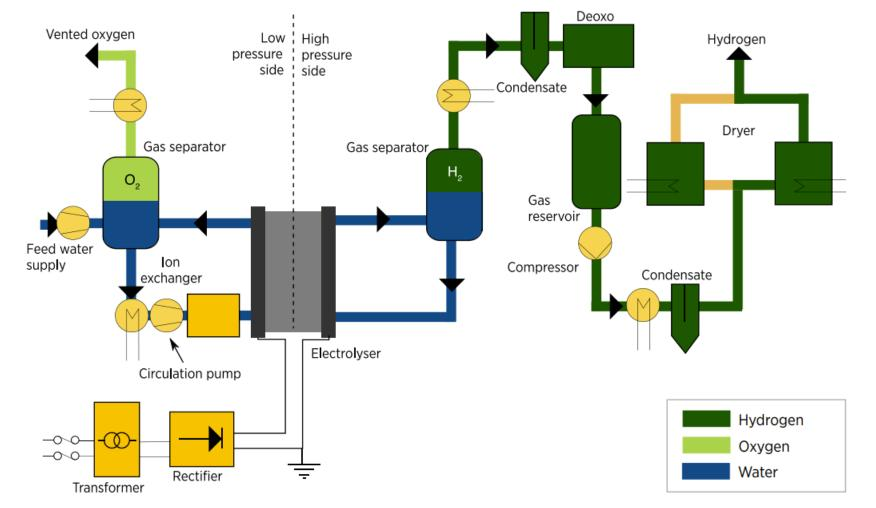
Polymer Electrolyte Membrane Electrolyser Operation

- Typical operating temperatures of 50-80°C
- Typical operating pressures of 20-50 bar
- Due to the acidic environment, expensive noble metals are used as catalysts
 - Ir, Ru at the anode
 - Pt, Pd at the cathode
- The cell efficiency is approximately 70-80%





PEM Electrolyser System



Note: This configuration is for a generic system and might not be representative of all existing manufacturers.

UNSW

42

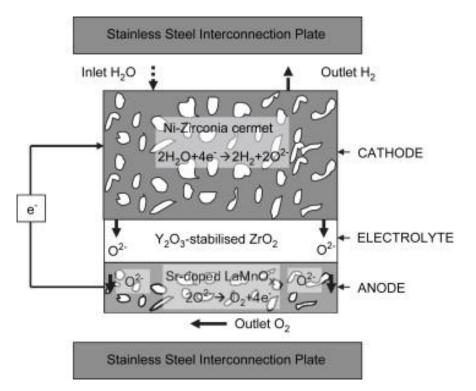
Polymer Electrolyte Membrane Electrolyser Advantages and Disadvantages

Advantages	Disadvantages
 Commercially mature technology Shorter start-up time and higher load flexibility compared to alkaline electrolyzers High gas product purity High voltage efficiency 	 Shorter lifetime (up to 60,000 hours) and higher maintenance costs compared to alkaline electrolyzers Corrosive acidic environment More expensive noble metal-based catalysts



Solid-Oxide Electrolyser Cells

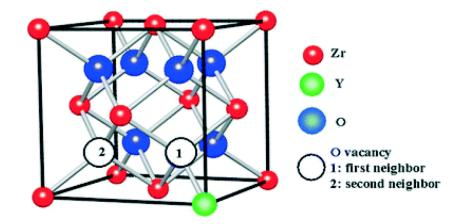
- SOECs are less mature than alkaline and PEM electrolysers
- SOECs typically consist of an yttria-stabilised (Y₂O₃) zirconia (YSZ) electrolyte, strontium-doped lanthanum Manganite (LSM)/YSZ O₂ electrode and a Ni/YSZ H₂ electrode
- Water (or steam at high temperatures) flows into the cathode chamber, where it is reduced to hydrogen and oxide ions, which pass through the YSZ electrolyte, forming oxygen at the anode





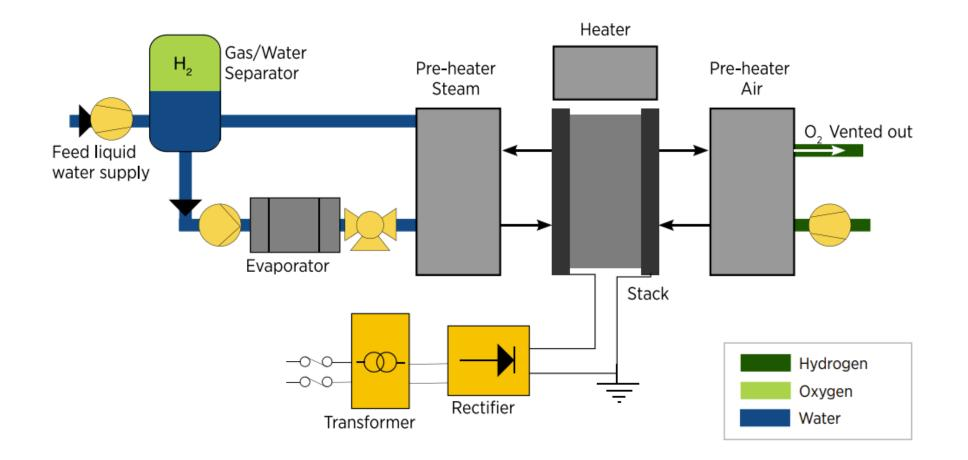
Solid-Oxide Electrolyser Cell Operation

- Typical operating temperatures are 650-1000°C
- Typical operating pressures are 1-15 bar
- The electrolyte is Yttria stabilised Zirconia (YSZ)
- A typical cathode consists of Ni/YSZ
- A typical anode consists of Lanthanum Strontium Manganese (LSM)/YSZ
- The cell efficiency is up to 100%





SOFC System



Note: This configuration is for a generic system and might not be representative of all existing manufacturers.



46

Solid-Oxide Electrolyser Cell Advantages and Disadvantages

Advantages

- Lower specific electrical energy consumption compared to alkaline and PEM electrolysers
- Higher cell efficiency than alkaline and PEM electrolysers
- Non noble metal-based catalysts

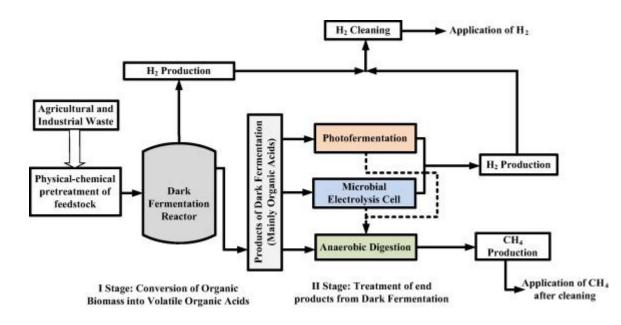
Disadvantages

- Laboratory stage of development
- Poor long-term durability



Other Renewable Processes (Research Stage)

- More atypical and possible future processes:
- Biological hydrogen production
 - Hydrogen-producing bacteria
 - Carbon neutral, or can even consume CO₂
 - Inputs of organic feedstock and water
- Solar electric
 - Use of semiconductors to absorb solar light to drive the water redox reaction
- Solar thermal
 - Direct concentrated solar heat for water splitting





10 MW Wave Energy Plant in Tonga

- Swedish wave energy company Seabased has signed a memorandum of understanding for the development of a 10 MW wave energy plant offshore in Tonga.
- The initial park in Tonga will be 2 MW and is projected to displace 2 million liters of fuel, reduce carbon emissions by roughly 5.6 kilotons and generate enough power for 2,800 homes.
- The second phase will include additional 8 MW, and save up to 42 million liters of fuel, with the start of operations planned in two years after signing the PPA, according to Seabased.
- Laurent Albert, CEO of Seabased noted that wave energy can also be used for things like desalination of drinking water and for the production of green hydrogen.




Figure: The Seabased wave energy system.



Reference: https://www.offshore-energy.biz/seabased-shakes-hands-for-10mw-wave-energy-plant-in-tonga/

Hydrogen Production in Papua New Guinea

- Two agreements between Fortescue Future Industries and Papua New Guinea signed in 2020 and 2021 enabled feasibility studies on up to 18 hydropower and geothermal projects in the country, including a hydro project along the Purari River on the nation's southern coast.
- These projects would provide renewable hydrogen to TotalEnergies' Papua LNG project.
- However, Fortescue has not provided any updates on the projects since December 2021 when it said a prefeasibility study was well advanced.

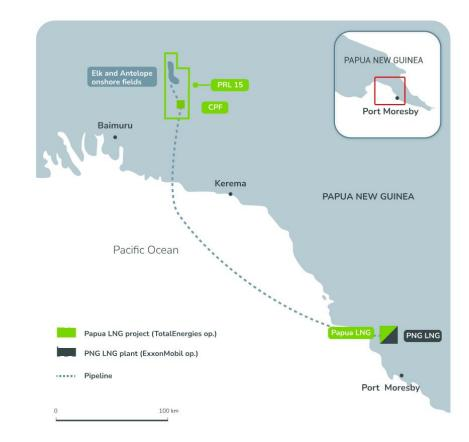


Figure: The Papua LNG project.



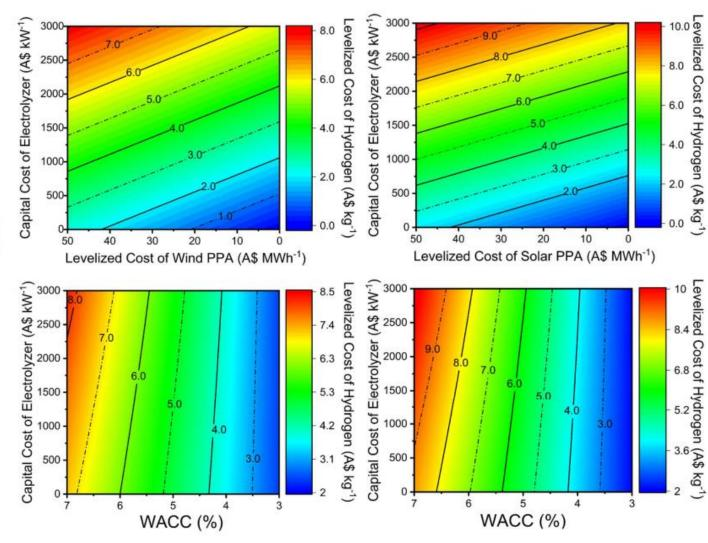
Green H₂ Production Costs

Location matters

Cost reductions needed

- Renewables costs down, CF up
- Electrolysers costs down, efficiency up
- Improved integration (CF optimisation)
- Low cost (de-risked) finance

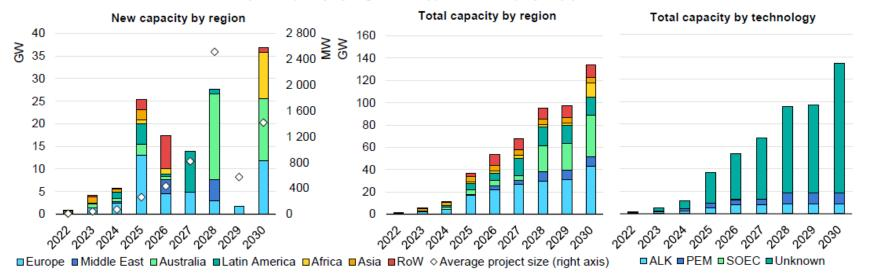
Proponent	Target/projection /Scenario	Price range/kg _{H2}	Adjusted to A\$/kg _{H2}	Price year	References
Australian Government	Stretch target		A\$2	Not indicated	Low Emissions Technology Roadmap,2020 ⁸⁷
Hydrogen Council	Projection	US \$1.40 – 2.30 (U\$1.40 in optimal locations)	A\$1.89 - 3.11	2030	Hydrogen insights, 2021 ¹²
EU	Target	Euro 1.1 – 2.4	A\$1.77 - 3.87	2030	Hydrogen strategy, 2020 ¹²⁰
IEA	Net Zero Emissions scenario	US \$1.50 - 3.50	A\$2.03 - 4.73	2030	Net Zero by 2050, 2021 ¹⁹
IRENA	Scenarios	US \$1.40 - 2	A\$1.89 - 2.70	2030	Low RE cost scenarios in Green Hydrogen cost reduction, 2020 ²²
IEA	Renewables connected scenario	US \$2 - 4	A\$2.70 - 5.40	2030	Future of Hydrogen, 2019 ¹⁰
IRENA	Projection	US \$1.80 - 3.30	A\$2.60 - 4.78	2030	Hydrogen: A Renewable Energy Perspective, 2019 ¹¹⁶
Bloomberg	Projections	US \$1.20 - 2.7	A\$1.62 - 3.65	2030	BNEF: Hydrogen Economy Outlook, 2020 ¹³



Global Electrolyser State of Play



Share of Global Electrolyser Demand



Electrolyser capacity by region and type based on project pipeline to 2030

Key Message

The demand for electrolysers in this decade is expected to be dominated by Europe, Middle East, Australia, Africa and Latin America

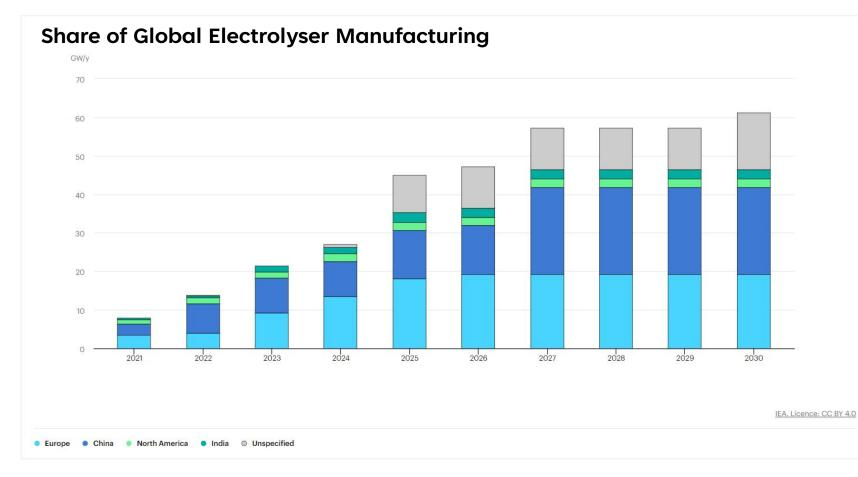
IEA. All rights reserved.

Notes: RoW = rest of world; ALK = alkaline electrolyser; PEM = proton exchange membrane electrolyser; SOEC = solid oxide electrolyser. Only projects with a disclosed start year for operation are included. Projects at very early stages of development, such as those in which only a co-operation agreement among stakeholders has been announced, are not included

Source: IEA Hydrogen Projects Database (2022)

Reference: https://www.iea.org/reports/global-hydrogen-review-2022





Key Message

China and Europe are the biggest producers of electrolysers.

China is expected to become the dominant manufacturer by the decade's end.

Diversification of supply is expected by mid-decade, with the US, India and other global players emerging and taking large shares of the market.

Reference:

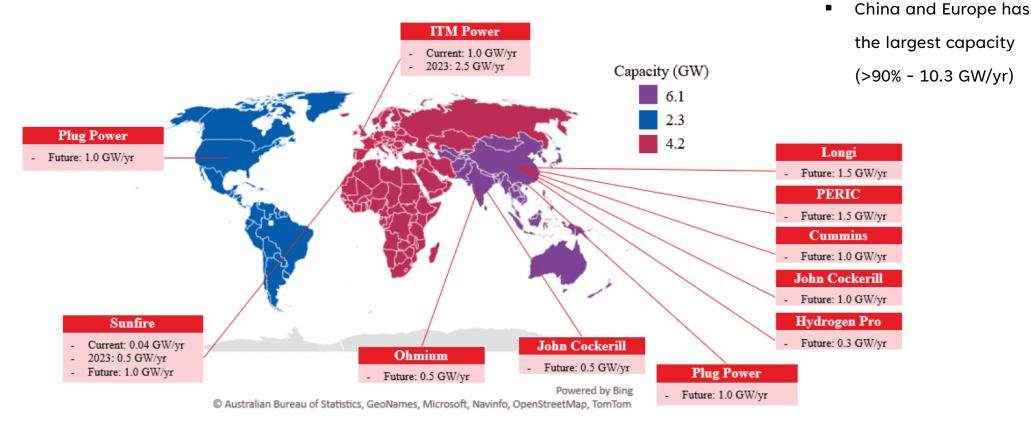
https://www.iea.org/data-and-statistics/charts/global-hydrogen-production-by-technology-in-the-netzero-scenario-2019-2030



Share of Global Electrolyser Manufacturing

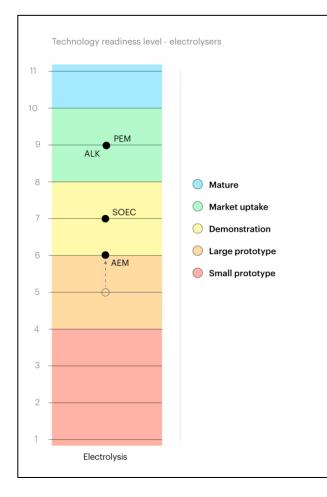
Key Message

 Presently – 12.6 GW/yr electrolyser production capacity

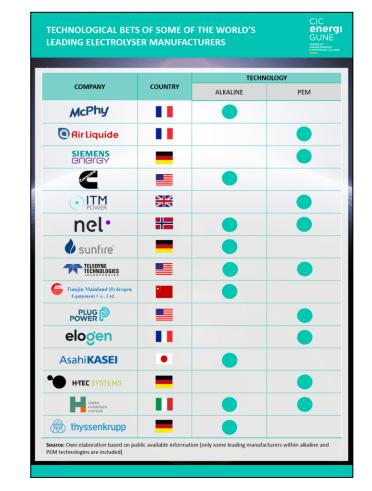


Reference: Bloomberg Analysis – adopted from: https://www.gov.scot/publications/assessment-electrolysers-report/pages/4/





Technology Readiness of Electrolyser Systems

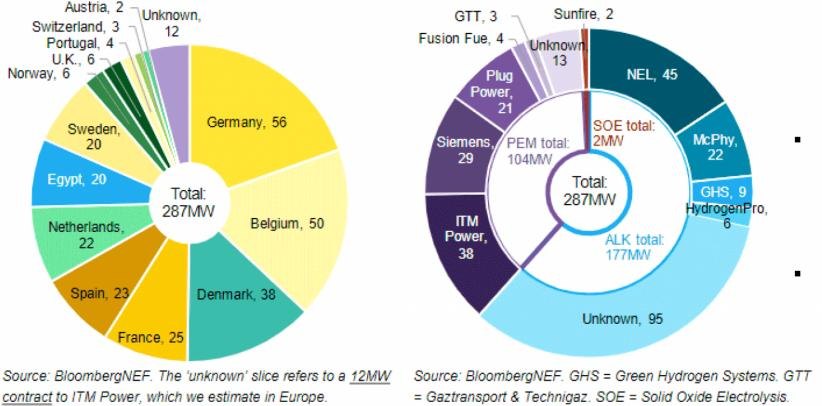


ELECTROLYSIS TEC	by CIC energigune memory allance	
	ALKALINE	PEM
DEVELOPMENT STATUS	COMMERCIAL (MW)	COMMERCIAL (kW - MW)
EFFICIENCY	**	***
DURABILITY	****	***
FLEXIBILITY	**	****
LIFE TIME	20-30 YEARS	10-20 YEARS
COST	€€	666
TEMPERATURE	50 - 80°C	ROOM TEMPERATURE - 90°C
H2 OUTLET PRESSURE	< 30 BAR	< 200 BAR
H2 PURITY	99.5 - 99.9998%	99.9 - 99.9999%
WATER QUALITY	**	*

Reference: https://www.iea.org/reports/electrolysers https://cicenergigune.com/en/blog/electrolyzers-manufacturing-industry-everyone-lead



Share of European Manufacturing Capacity – Forecasted Electrolyser Shipments in 2022



Key Message

- For PEM: Plug Power, Siemens, and ITM Power are the most prominent manufacturers and suppliers.
- For AE: NEL and McPhy are leading manufacturers and suppliers
- For SOEC: Sunfire are the dominant manufactures in Europe and globally

第

Reference: Bloomberg Analysis – adopted from: <u>https://www.gov.scot/publications/assessment-electrolysers-report/pages/4/</u>

Siemens – PEM Electrolysers

	l yzer 300 ict Sheet	
3	Hydrogen production	335 kg/h
A B C	Plant efficiency (HHV ¹)	>75.5%
4	Power demand	17.5 MW
6	Start-up time	<1 min, enabled for PFRS ²
×	Dynamics in range	10%/s in 0 – 100%
1	Minimal load	20% single module
_	Dimension full Mod. Array	15.0 x 7.5 x 3.5 m
Э	Array lifetime	>20 a (Module ≈10 a)
24	Plant availability	~95%
₩	Demin water consumption	10 l/kg H ₂
Ŵ	Dry gas quality ³	99,9999%
€≣	Delivery pressure	Customized
_		



SIEMENS COCIGY

> The Silyzer 300 PEM system is Siemens's latest generation electrolyser and the largest, most efficient module offering.

Silyzer 300

References:

https://www.siemens-energy.com/global/en/offerings/renewable-energy/hydrogen-solutions.html https://www.energyforum.in/fileadmin/user_upload/india/media_elements/Presentations/20210714_h2_large/Siemens_Energy y.pdf

Siemens – PEM Electrolysers



Reference:

https://www.siemens-energy.com/global/en/news/magazine/2020/h2future-voestalpine-linz.html https://hifglobal.com/wp-content/uploads/2023/03/PR-2023.03.08-HIF-and-Siemens-Energy-Electrolyzer-Agreement.pdf

Largest Operating Facility

The largest Silyzer 300 Unit is installed at the Voestalpine Steel Manufacturing plant in Linz, Australia, which aims to generate low-carbon steel.



HIF Global selects Siemens Energy to supply electrolyzers to new Texas eFuels facility

HIF Global intends to install 1.8 GW of electrolyzers at HIF Matagorda

Houston, March 8, 2023 – <u>HIF Global</u>, the world's leading eFuels company, and Siemens Energy reached an agreement which would allow Siemens Energy to expand its electrolyzer manufacturing capacity beyond its previously announced plans. This agreement will assist HIF Global in obtaining sufficient capacity for the HIF Matagorda eFuels Facility. The electrolyzers will aggregate an expected capacity of approximately 1.8 gigawatts (GW) to support approximately 300,000 tonnes per year of green hydrogen production.

Recent Order

HIF Global has recently placed one of the largest orders for 1.8 GW capacity PEM systems for their project in Texas, US. The plant will produce 0.3 MTPA of H_2 for subsequent e-fuel generation.

Plug Power – PEM Electrolyser

EX-4250D System Specifications

The Plug EX-4250D provides up to 4,250 kg/day of high-quality on-site hydrogen.

Instant Load Following

Hydrogen production rate adjusts as electric capacity is available, making this a perfect product for use with grid or renewable energy resources.

Flexible

Operation range covers sub-MW to 10MW.

Scalable

Modular building blocks enable custom-sizing to meet any demand from megawatts to gigawatts.

Corporate Headquarters 968 Albany Shaker Rd, Latham, NY 12110 518.782.4004

Input	
Stack Power Consumption	Up to 10MW
Voltage & Frequency	4.1 to 34.5kVAC 60HZ (USA) 11 to 33kVAC 50HZ (EU)
Water Consumption	13 liters per kg of H2 produced
Output (Hydrogen Gas)	
Volume	2,000 Nm ³ / hour
Mass	4,250 kg / day
Purity	Up to 99.999%
Pressure	40 barg / 580 psig (w/o compressor)
Operational	
Start Up Time	30 sec warm / < 5 min cold
Average Stack Efficiency	49.9 kWh / kg
Load Following	Instantaneous
Physical / Environment	
Installed Footprint	117.2m ² / 1,280 ft ²
Ambient Temperature	-20°C to +40°C (wider temperature range optional
Other	1

Compliance / Certifications ISO 22734, NFPA 2, CE



EX-4250D PEM Systems

The EX-4250D is NEL's largest available

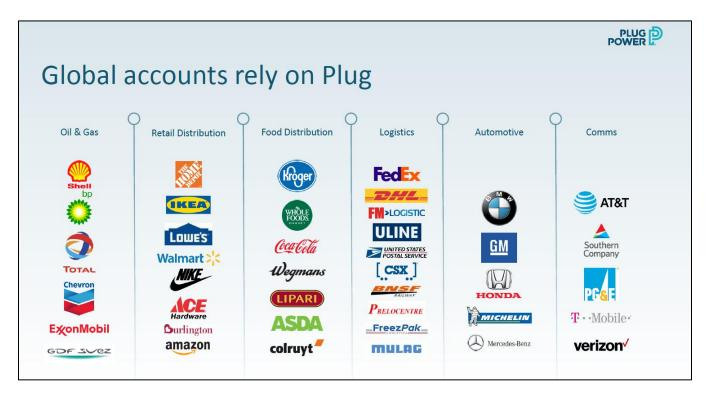
PEM module.

Plug Power has supplied these units to

Amazon, NASA and Boeing.



Plug Power – PEM Electrolyser



Plug Power has supplied electrolysers as part of their turnkey fuel cell packages for mobility applications

Reference:

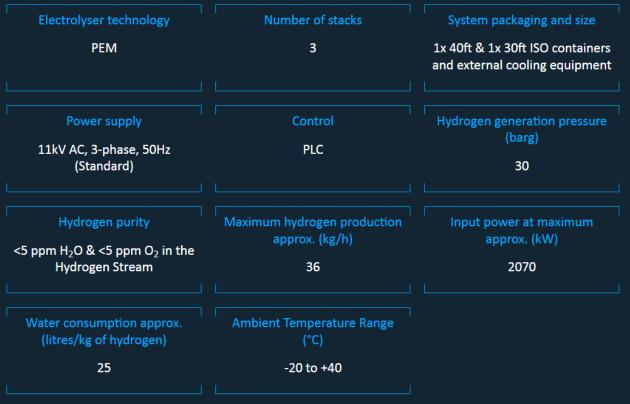
https://www.energy.gov/sites/default/files/2022-04/4-H2-AMP%20Workshop-Plug%20Power.pdf https://www.ir.plugpower.com/press-releases/news-details/2021/Plug-Power-Hosts-Grand-Opening-of-Hydrogen-and-Fuel-Cell-Innovation-Center-Gigafactory-in-Monroe-County-2021-11-12/default.aspx



Plug Power has built a Gigafactory in N.Y. state of the US to supply its fuel cells and electrolyser globally. The facility is expected to have a 2.5 GW/yr capacity once fully operational.

ITM – PEM Electrolyser

HGAS3SP PEM Electrolyser



Reference: <u>https://itm-power.com/products/hgas3sp</u>



HGAS3SP PEM Systems

The HGAS3SP is ITM's largest

available PEM module.



ITM – PEM Electrolyser



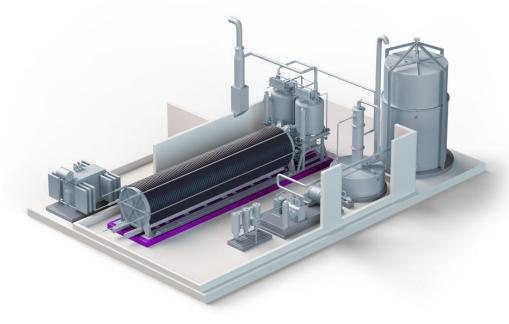
Shell's Energy and Chemicals Park Rheinland

ITM has developed the current 10 PEM electrolyser at the Rheinland Refinery to provide green hydrogen for the refinery process. This facility when the facility became operational in 2021.

Overtime, Shell has expressed interest in collaborating further with ITM to expand the capacity from 10 MW to 100 MW.



NEL – AE Electrolysers



NEL A Series Electrolyser

The A Series Electrolysers are NEL's latest generation system available in several specs.

Specifications	A150	A300	A485	A1000	A3880
Net Production Rate					
Nm³/h @ 0°C, 1 bar	50-150 Nm³/h	150-300 Nm³/h	300-485 Nm³/h	600-970 Nm³/h	2400-3880 Nm³/h
kg/24 h	108-324 kg/24 h	324-647 kg/24 h	647-1,046 kg/24 h	1,295-2,094 kg/24 h	5,180-8,374 kg/24 h
Production Capacity Dynamic Range	15-100% of flow range	15-100% of flow range	15-100% of flow range	15-100% of flow range	15-100% of flow range
Power Consumption at Stack	3.8-4.4 kWh/Nm³	3.8-4.4 kWh/Nm ³	3.8-4.4 kWh/Nm³	3.8-4.4 kWh/Nm³	3.8-4.4 kWh/Nm ³
H₂ Purity	99.9 ffl 0.1 %	99.9 ffl 0.1 %	99.9 ffl 0.1 %	99.9 ffl 0.1 %	99.9 ffl 0.1 %
H ₂ Purity (with Optional Purification)	99.99-99.999 %	99.99-99.999 %	99.99-99.999 %	99.99-99.999 %	99.99-99.999 %
O2-Content in H2	< 2 ppm v	< 2 ppm v	< 2 ppm v	< 2 ppm v	< 2 ppm v
H2O-Content in H2	< 2 ppm v	< 2 ppm v	< 2 ppm v	< 2 ppm v	< 2 ppm v
O2 Purity	99.5 ffl 0.2 %	99.5 ffl 0.2 %	99.5 ffl 0.2 %	99.5 ffl 0.2 %	99.5 ffl 0.2 %
Delivery Pressure	1–200 barg	1–200 barg	1–200 barg	1–200 barg	1–200 barg
Dimensions	~150m²	~200m²	~225m²	~350m²	~770m²
Ambient Temperature	5-35°C(41-95°F)	5-35°C(41-95°F)	5-35°C(41-95°F)	5-35°C(41-95°F)	5-35°C(41-95°F)
Electrolyte	25% KOH Aqueous Solution	25% KOH Aqueous Solution	25% KOH Aqueous Solution	25% KOH Aqueous Solution	25% KOH Aqueous Solution

UNSW

Reference: https://nelhydrogen.com/product/atmospheric-alkaline-electrolyser-a-series/

NEL-AE Electrolyser

The NEL electrolyser manufacturing facility in Norway



Systems delivered: 800+

Production capacity: 500 MW/year → > 2 GW/year

History: 94 years



NEL's Alkaline electrolyser (4.5 MW) is being used in the HYBIRT Green Steel Project in Sweden.

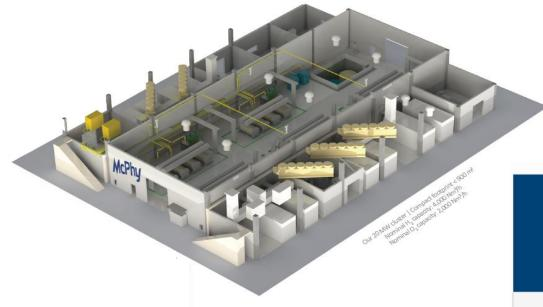
The plant is still at the demonstration scale and is expected to be fully scaled for commercial operation by 2035.

Reference:

https://nelhydrogen.com/press-release/nel-asa-receives-4-5-mw-electrolyzer-purchase-order-for-fossil-free-steel-production/



McPhy – Alkaline Electrolyser



McLyzer AE Systems

	Pressure (barg)	Nominal hydrogen flow rate (Nm3/h)	Nominal power (MW)	DC Energy Consumption @ nominal flow rate (kWh/Nm3)
McLyzer 800-30	30	800	ca. 4 MW	4.5

The McLyzer System is McPhy's largest available AE Module.

UNSW SYD NEY

Reference: https://mcphy.com/en/equipment-services/electrolyzers/augmented/

McPhy – AE Electrolyser



GreenH2Atalantic

McPhy will supply a 100 MW Mclyzer unit for 10 KTPA of H₂ at the Sines, Portugal, multi-chemical and fuels facility.

The plant is expected to be constructed in 2024 and operational by 2026 to provide H2 for refinery application and injection into the local gas grid.

Reference: <u>https://mcphy.com/en/achievements/greenh2atlantic/</u>



Longi – Alkaline Electrolyser

Specifications

	LHy-A800	LHy-A1000	LHy-A1500			
Net Production Rate (Nm³/h)	800	1000	1500			
Delivery Pressure (barg)		16 (Adjustable)				
DC Power Consumption (kWh/Nm³)		3.9-4.4				
Rated Power (MW)	4	5	7.5			
Production Capacity Dynamic Range		25%-115%				
Purity – with optional purification	99.999%					
O ₂ -Content in H ₂ (ppmv)	<1					
H ₂ O-Content in H ₂ (ppmv)		<1				
Operating Temperature(℃)		90±5				
Lifetime(h)		≥200,000				
Footprint (m ²)	260 260 24					
Ambient Temperature(℃)		5-40				
Electrolyte	30%KOH aqueous solution					



Longi – LHy AE Systems

The LHy AE series is Longi's

available AE modules.



Reference: <u>https://itm-power.com/products/hgas3sp</u>

Sunfire GMBH – SOEC Electrolyser



HYLINK SOEC

The HYLINK SOEC developed by Sunfire is the world-leading high-temperature electrolysis (one of the only systems with high commercial readiness level)

	HYLINK SOEC
Hydrogen production	
Net production rate	750 Nm³/h
Production capacity dynamic range	5 % 100 %
Hot idle ramp time	< 10 min
Delivery pressure	0 bar (g)
Hydrogen purity	max. 99,99 %
Power input and electrical efficiency	
System power rating (AC)	2,680 kW
Specific power consumption at stack level (DC)*	3.3 kWh/Nm³
Specific power consumption at system level (AC) *	3.6 kWh/Nm³
System electrical efficiency**	84 %
Steam input	
Consumption	860 kg/h
Temperature	150 °C 200 °C
Pressure	3.5 bar (g) 5.5 bar (g)
Other specs	
Footprint***	~ 300 m ²
Ambient temperature	-20 °C 40 °C

* Power consumption at ambient pressure

** Lower heating value of hydrogen referred to AC power input

*** Average space requirement for a 2.68 MW system comprising all auxiliary systems



Sunfire GMBH – SOEC Electrolyser

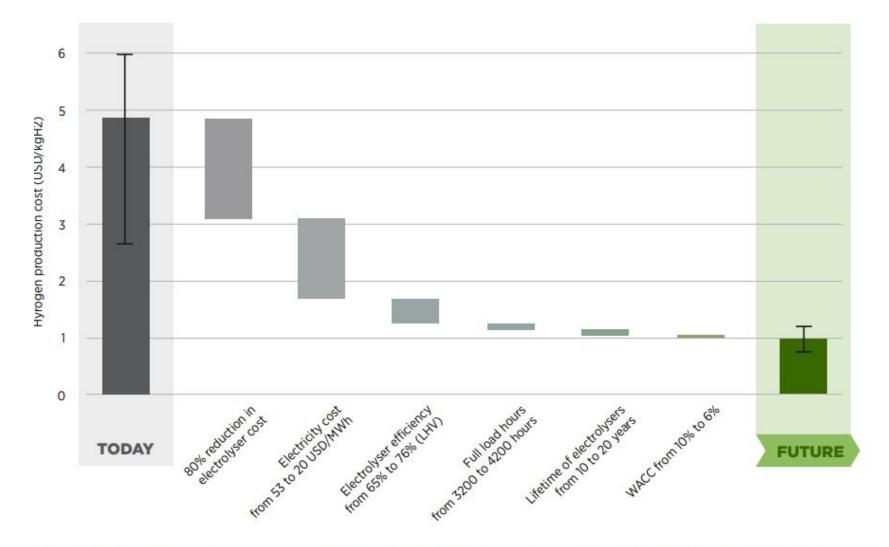


E-CO₂Met – Electricity & CO₂ to Methanol

Sunfire is supplying its SOEC for application in the e-CO2Met project in Germany.

In the project coordinated by TotalEnergies, methanol will be produced by the conversion of green hydrogen and CO2. Fraunhofer CBP and TotalEnergies are planning a pilot plant that will be set up in the new Fraunhofer Hydrogen Lab at the Leuna Chemical Park.





Note: 'Today' captures best and average conditions. 'Average' signifies an investment of USD 770/kilowatt (kW), efficiency of 65% (lower heating value – LHV), an electricity price of USD 53/MWh, full load hours of 3200 (onshore wind), and a weighted average cost of capital (WACC) of 10% (relatively high risk). 'Best' signifies investment of USD 130/kW, efficiency of 76% (LHV), electricity price of USD 20/MWh, full load hours of 4200 (onshore wind), and a WACC of 6% (similar to renewable electricity today).

Based on IRENA analysis

UNSW

71

Summary

	Alkaline	PEM	AEM	Solid Oxide
Operating temperature	70-90 °C	50-80 °C	40-60 °C	700-850 °C
Operating pressure	1-30 bar	< 70 bar	< 35 bar	1 bar
Electrolyte	Potassium hydroxide (KOH)	PFSA membranes	DVB polymer support with	Yttria-stabilized Zirconia (YSZ)
	5-7 molL ⁻¹		KOH or NaHCO3 1molL ⁻¹	
Separator	ZrO ₂ stabilized with PPS mesh	Solid electrolyte (above)	Solid electrolyte (above)	Solid electrolyte (above)
Electrode / catalyst (oxygen side)	Nickel coated perforated stainless steel	Iridium oxide	High surface area Nickel or NiFeCo alloys	Perovskite-type (<i>e.g.</i> LSCF, LSM)
Electrode / catalyst (hydrogen side)	Nickel coated perforated stainless steel	Platinum nanoparticles on carbon black	High surface area nickel	Ni/YSZ
Porous transport layer anode	Nickel mesh (not always present)	Platinum coated sintered porous titanium	Nickel foam	Coarse Nickel-mesh or foam
Porous transport layer cathode	Nickel mesh	Sintered porous titanium or carbon cloth	Nickel foam or carbon Cloth	None
Bipolar plate anode	Nickel-coated stainless steel	Platinum-coated titanium	Nickel-coated stainless steel	None
Bipolar plate cathode	Nickel-coated stainless steel	Gold-coated titanium	Nickel-coated Stainless steel	Cobalt-coated stainless steel
Frames and sealing	PSU, PTFE, EPDM	PTFE, PSU, ETFE	PTFE, Silicon	Ceramic glass

		2020			2050			
	Alkaline	PEM	AEM	SOEC	Alkaline	PEM	AEM	SOEC
Cell pressure [bara]	< 30	< 70	< 35	< 10	> 70	> 70	> 70	> 20
Efficiency (system) [kWh/KgH ₂]	50-78	50-83	57-69	45-55	< 45	< 45	< 45	< 40
Lifetime [thousand hours]	60	50-80	> 5	< 20	100	100-120	100	80
Capital costs estimate for large stacks (stack-only, > 1 MW) [USD/kW _{el}]	270	400	-	> 2 000	< 100	< 100	< 100	< 200
Capital cost range estimate for the entire system, >10 MW [USD/kW _{el}]	500- 1000	700- 1400	-	-	< 200	< 200	< 200	< 300

Pacific Green Hydrogen Project

- The German New Zealand Chamber of Commerce's (GNZCC) regional responsibility includes seven countries in the Pacific – Fiji, Samoa, Tonga, Cook Islands, Kiribati, Niue, and Tuvalu.
- Roles of the GNZCC include:
 - Business Intelligence
 - Consulting Services for Market Entry
 - Sourcing for Business Partnerships
 - International Trade Fair Participation
- The Pacific Green Hydrogen Project aims to connect small-tomedium German enterprises that manufacture hydrogen technologies for an off-grid application in the Pacific Islands.
- Excess energy from renewable energy plants is stored in the form of hydrogen and oxygen by electrolysis. This green hydrogen can be used to generate electricity with the help of a fuel cell.







Green Hydrogen Potential in the Pacific Islands

Reshaping the Energy Market



Renewable H₂ to Palau

- Queensland-produced renewable hydrogen will be exported to the Republic of Palau from 2023 as part of a collaboration between Sojitz Corporation, Nippon Engineering Consultants and CS Energy.
- The project will assess the potential of renewable hydrogen for use in fuel cells and marine vessels in Palau to reduce its reliance on fossil fuels and has received subsidies from Japan's Ministry of the Environment.
- Renewable hydrogen for the project will be supplied from CS Energy's Kogan Renewable Hydrogen Demonstration Plant, which will be built on the Western Downs and produce renewable hydrogen from behind-the-meter solar energy.



Figure: Kogan renewable hydrogen plant (1 MW electrolyser, 2 MW solar PV farm).



HDF Project in Fiji

- The HDF Energy Australia team is currently developing a green hydrogen project on Fiji's Viti Levu island.
- The plant could generate 6 MWe of electricity during the day and evening, and 1.5 MWe throughout the night.
- HDF develops, finances, builds and operates multimegawatt industrial power generation infrastructures.
- HDF marketed the Renewstable® power plants, which capture intermittent renewable energy and store it massively in the form of hydrogen. HDF Energy currently has around ten Renewstable® projects in the advanced development phase in several countries.





Figure: Concept images of the solar PV farm and the hydrogen generation, storage, and fuel cell facilities.



Hydrogen Use in New Caledonia

- New Caledonia is targeting the use of hydrogen in transport and industry. New Caledonia is hoping to attract public-private partnerships, French and EU subsidies, and an €7m grant from France Hydrogen.
- The Caledonian Energy Agency (ACE) is studying how to develop a domestic hydrogen sector and is supporting economically viable pilot projects.
- The ACE estimates there are sufficient solar and water assets to allow this production.
- Prony Resources, Engie NC and Gazpac all have hydrogen projects in the works.



Figure: The Helio Boulouparis 2 Solar Park (16 MW, 10 MWh ESS).

